

#### Finish Palette





White Glass

## **Specifications**

#### DIMENSIONS

Height: 15in / 38cm Width: 60in / 152cm Depth: 30in / 76cm Minimum Drop: 20in / 51cm Weight: 30lb / 14kg

#### SUSPENSION

Illuminated and non-illuminated stems available, additional fees apply, see Stem Menu

### CANOPY Ø5in x H3in

....

# MATERIALS

Brass, mold-blown glass

## BULBS

G4 | 12v | 1.2w | 2700k | dimmable LED, transformer provided Maximum Fixture Wattage: 18w\* \*Illuminated stems not included

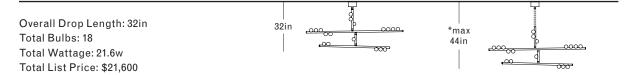


UL, cUL (120V) Certified

## Inspiration

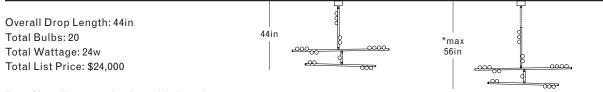
Inspired by utilitarian rows of bare bulbs on New York City's subway and the work of Piet Mondrian, Lindsey challenged herself to be reductive in the number of unique elements in this collection. Using brass tubing and mold-blown mini glass globes, her goal was to find the wild spirit within a seemingly rigid form.

# DS.15.01 with Fixed Length 12in Illuminated Stem



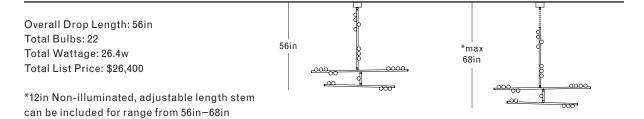
<sup>\*12</sup>in Non-illuminated, adjustable length stem can be included for range from 32in-44in

## DS.15.01 with Fixed Length 24in Illuminated Stem

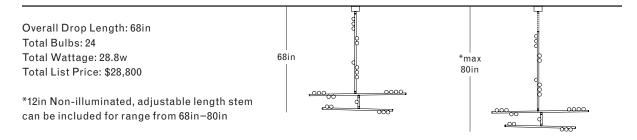


<sup>\*12</sup>in Non-illuminated, adjustable length stem can be included for range from 44in-56in

## DS.15.01 with 36in Fixed Length Illuminated Stem



# DS.15.01 with 48in Fixed Length Illuminated Stem



## DS.15.01 with 60in Fixed Length Illuminated Stem

