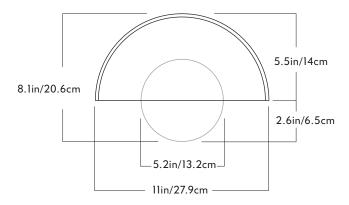
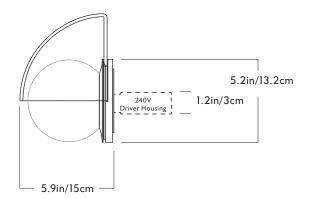
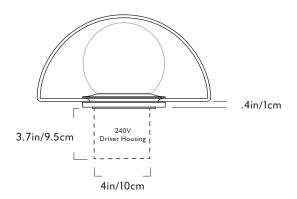
Roll & Hill







Roll & Hill

Sconce

 $\frac{\text{Series}}{\text{Pearl}}$

Product Sconce

<u>Dimensions</u> H 8.lin/20.6cm x W 1lin/27.9cm D 5.9in/15cm

Weight 6.1lb/2.8kg
Weight may vary by glass

Materials Brass, Glass <u>Finishes/Colors</u> Oil Rubbed Bronze, Brass

Glass Color Peach, Fume, Cased Peach, Cased Fume

<u>Diffuser</u> Opal

Driver location
H lin x W 1.6in x L 3.3in
120V: Driver to be installed in the wall J-box.
240V: Driver to be installed in the provided enclosure.

Certifications UL, cUL (120V) CE (240V)

Fixture Mounting
Designed to be mounted on standard
4in. Electrical Box.
Two #8-32 screws included.
Additional mounting hardware provided
for 240V versions.

120/277V Illumination Integrated LED Wattage: 11W

Lumens (Peach): 500 Lumens est.
Lumens (Fume): 500 Lumens est.
Lumens (Cased Peach): 450 Lumens est.
Lumens (Cased Fume): 450 Lumens est.
Color Temperature: 2700K, 90+ CRI
LED Lifetime: 50,000 Hours est.
Dimming: 120V - TRIAC, ELV, 0-10V
277V - 0-10V only

240V Illumination Integrated LED Wattage: 11W

Lumens (Peach): 500 Lumens est. Lumens (Fume): 500 Lumens est. Lumens (Cased Peach): 450 Lumens est. Lumens (Cased Fume): 450 Lumens est. Color Temperature: 2700K, 90+ CRI LED Lifetime: 50,000 Hours est.

Dimming: 0-10V

(DALI dimming available upon request)