

# Mira Surface Mount, Medium



Technical
<b>Specifications</b>

Materials	Glass, Wood, Steel
Product weight	12 lbs
Lead time	12 weeks
Integrated LED	3,510 lm / 2700 K / 40 W / 92+ CRI
Input Voltage	120 V, 240 V or 277 V
Dimmer	TRIAC, ELV or 0-10 V
Certifications	UL, ETL listed, damp-rated





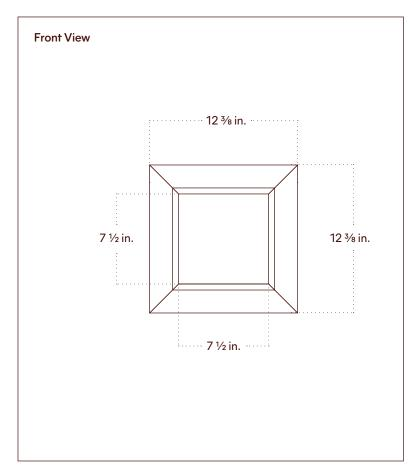


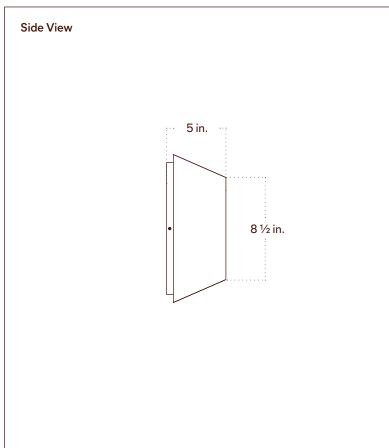
#### Notes

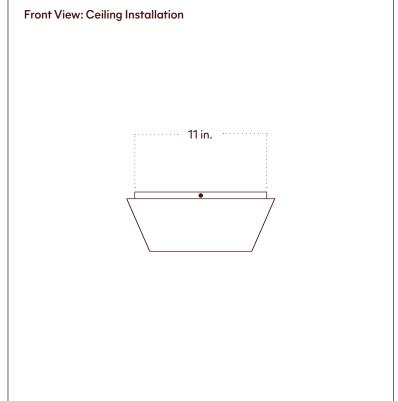
- This fixture can be installed on a wall or ceiling.
- Universal canopy mounting is located at the center of the fixture. Additional anchor holes are available for added support.
- This fixture has handmade elements and may exhibit variability within the same piece. These variations are inherent in the production process and are not to be considered as defects. We do our best to maintain a consistent product while honoring handmade craftsmanship.
- Dimensions may vary within half an inch.
- The LED lifetime is 50,000 hours.
- The driver is included within the fixture.
- This fixture is designed so the LED board can be replaced when it reaches its lifetime.

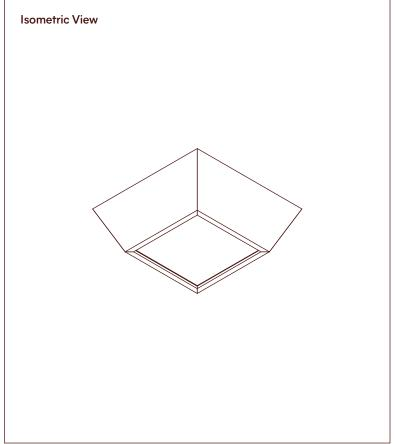
Updated

April 29, 2025









# Mira Surface Mount, Medium, Plug-in



Technical
<b>Specifications</b>

Materials	Glass, Wood, Steel
Product weight	12 lbs
Lead time	12 weeks
Integrated LED	3,510 lm / 2700 K / 40 W / 92+ CRI
Input Voltage	120 V
Dimmer	Integrated dimmer switch
Certifications	UL, ETL listed
	c (U) us (II)



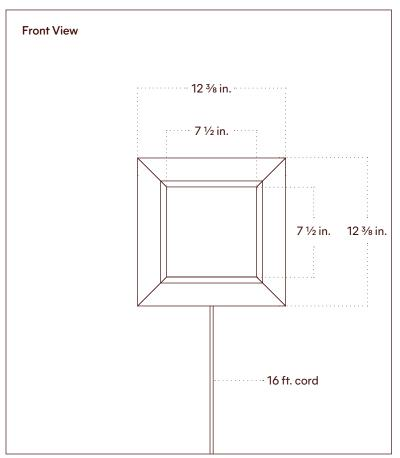


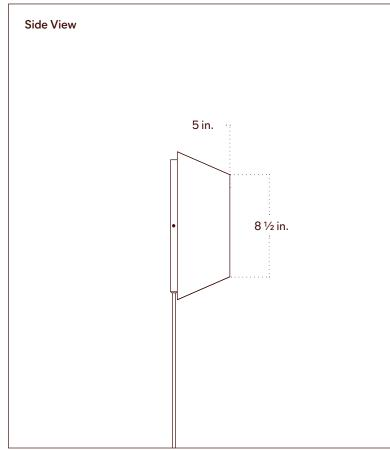
#### Notes

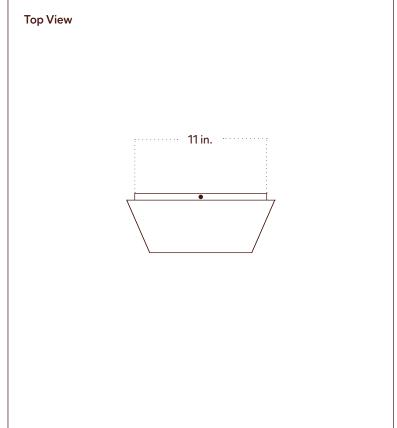
- Universal canopy mounting is located at the center of the fixture. Additional anchor holes are available for added support.
- This fixture comes with a 16-foot chocolate brown fabric cord. The dimmer switch is our black painted metal finish and is located 8 feet from the plug.
- 3. This fixture has handmade elements and may exhibit variability within the same piece. These variations are inherent in the production process and are not to be considered as defects. We do our best to maintain a consistent product while honoring handmade craftsmanship.
- Dimensions may vary within half an inch.
- The LED lifetime is 50,000 hours.
- The driver is included within the fixture.
- This fixture is designed so the LED board can be replaced when it reaches its lifetime.

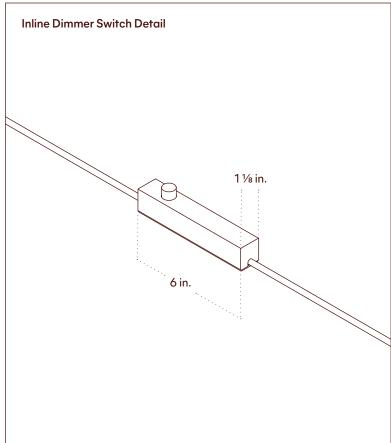
Updated

April 29, 2025











# Front View Solid Stripe Powder Patchwork Bond Mosaic


## Solid Glass




#### **Powder Glass**



## Striped Glass



## **Patterned Glass**



#### Wood



Leopardwood Darkened Leopardwood