

Ecco Surface Mount, Medium



Technical Specifications	Materials	Glass, Wood, Steel
	Product weight	7.5 lbs
	Lead time	12 weeks
	Integrated LED	3,040 lm / 2700 K / 35 W / 92+ CRI
	Input Voltage	120 V, 240 V or 277
	Dimmer	TRIAC, ELV or 0–10 V
	Certifications	UL, ETL listed, damp-rated, ADA compliant

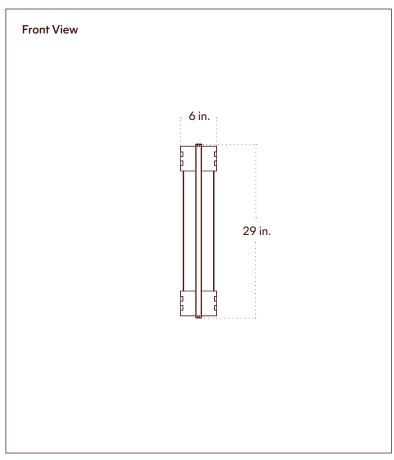
Notes

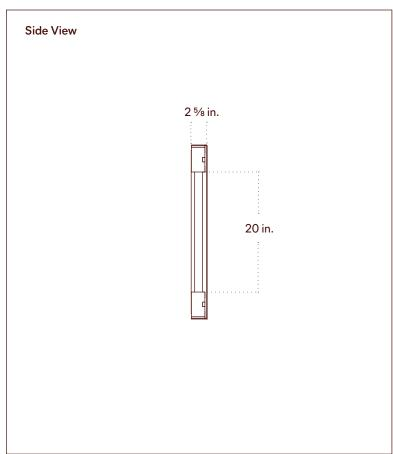
- 1. This fixture can be installed on a wall or ceiling.
- 2. This fixture can be installed vertically or horizontally.
- Universal canopy mounting is located at the center of the fixture. Additional anchor holes are available for added support.
- 5. This fixture has handmade elements and may exhibit variability within the same piece. These variations are inherent in the production process and are not to be considered as defects. We do our best to maintain a consistent product while honoring handmade craftsmanship.
- 6. Dimensions may vary within half an inch.
- 7. The LED lifetime is 50,000 hours.
- 8. The driver is included within the fixture.
- 9. This fixture is designed so the LED board can be replaced when it reaches its lifetime.
- 10. This fixture meets the requirements of the Americans with Disabilities Act (ADA) of 1990.

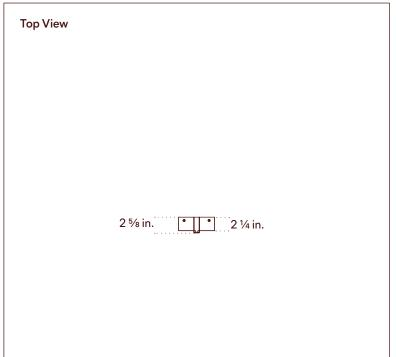
Updated


April 29, 2025


In Common With Ecco Surface Mount incommon with.com













Solid Glass



Powder Glass



Striped Glass



Wood







Oak

Leopardwood

Darkened Leopardwood